

Sixth form

Judged 'Outstanding' - Ofsted, November 2011

- Large Sixth Form
- Excellent outcomes
- Outstanding Teaching & Learning
- Wide range of opportunities
- Confident, independent learners



Student comments...

- 'The support I have received from my teachers has been very rewarding with regards to my intellectual progress.'
- 'I really like the diversity of both the students and the subjects available.'
- 'There are clear formalities regarding how to achieve academically at Fortismere with a good degree of liberalism with respect to how you work which is beneficial to life beyond sixth form.'
- 'Teachers are passionate about their subjects.'
- 'It has really helped me develop my independence and time management skills, I was able to achieve four As at AS and the university offer I wanted.'

A level exam results



2016-OUR BEST A level results

Fortismere students produced our best set of A level results in 2016

```
• A* - B 71% at Fortismere (53% nationally)
```

A* - A 41% at Fortismere (25% nationally)

A* 15% at Fortismere (8% nationally)

Average grade for A Level students B+

We also gained excellent results in many subjects at A level

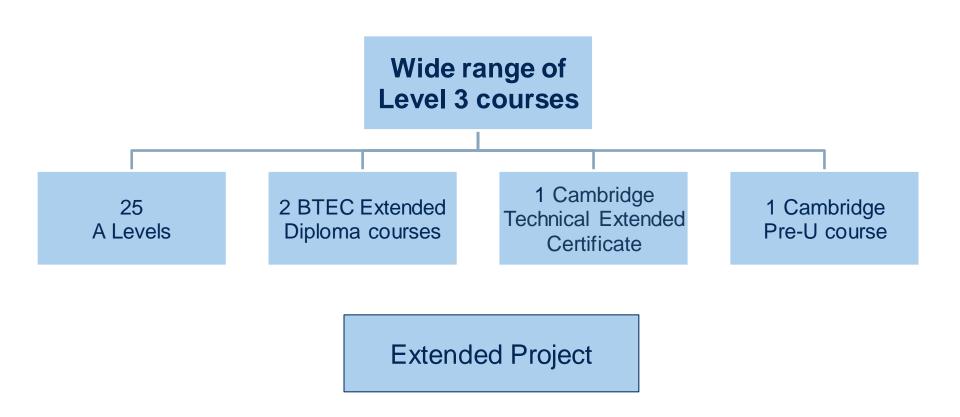
- English: A*-B grades at Fortismere 81% (48% nationally)
- Maths: A*-B Grades at Fortismere 88% (64% nationally)
- History: A*-B Grades at Fortismere 80% (55% nationally)
- French: A*-B Grades at Fortismere 86% (65% nationally)
- Economics: A*-B Grades at Fortismere 83% (60% nationally)
- EPQ: A*-B Grades at Fortismere 77% (22% nationally)

Courses









Level 3 Courses

A Level Courses

Art & Design

Biology

Classics

Chemistry

Computing

Drama

Economics

English Literature

English Literature & Language

Film Studies

French

Geography

Further Maths (Incl. Maths)

Government and Politics

History

Maths

Music

Music Technology

Philosophy

Photography

Physics

Product Design

Psychology

Sociology

Spanish

BTEC Extended Diploma

Sports Studies

Creative Digital Media Production

Cambridge Pre-U

Mandarin

Cambridge Technical Extended Certificate

IT

Extended Project

Available from Spring in Year 12

See course information on the sixth form area of our website.

The OCR Extended Project

Students will decide if they would like to take this course in the Spring Term of Year 12

- Individual research based project
- Examined internally
- Accredited by universities



Learning & teaching

- Highly effective specialist teaching
- Range of teaching styles: from one to one support to faculty lectures
- Specialist teaching areas









Monitoring, assessment and intervention









Rigorous systems to optimise student performance:

- Six key data collection points during Year 12
- Parents Evenings:
- Year 12- February, Year 13 November
- Folder checks and progress check weeks
- Daily attendance alert emails
- Attendance Panels if below 90%
- Partnership with home- Learning Agreement

Guidance and support







Sixth Form staff

- 10 Sixth Form tutors in each Yr
- Director and 2 Deputy Directors of Sixth Form
- Academic Coach- Ms Cassell
- On site careers advisor- Ms Phillips
- Sixth Form Admin Officer- Mrs Patel



fortismereSupervised study facilities- T19

- Ms Cassel's base
- Timetabled supervised study in non-contact time
- Departmental study workshops /guest speakers and training e.g. POW, mindfulness



SIXTH

FORM

SUPPORT

ALL SERVICES ARE CONFIDENTIAL

IAPT

Mental Health Services

Self refer enline: http://www.lets-talk-iapt.nhs.uk/

Ulrike Hensel

Sixth Form Counselling Service

Available every Turnday - appointment only

Mark Render

Insight Drug & Substance Abuse Counsellor
M.Render@blenhelmcdp.org.uk

Available every mednesday - appointment unly

Jenny & Doreen

SafeTalk Sexual Health Wurnes

Jenny 87989852976 - Dorest 87578573789

with-tr.SafeTalkNursesjishs.com

Can be seen in or not of school - contact win small or pi

If you would like more information or would like at to help set up a meeting please contact your form helps. Head of Year or he Cassell

...learning on the hill

Private study guide

You can't course use your private study to complete any set homework but it is also about some than that. A levels are hard work and we want to makin you to be as noccessful as possible, but we have this means students need to work steadily throughout the year on more than just the set work.

So if you ever find yourself without homework to do ...

1. Go through your subject handbooks

has drawn have being past handbrides his all of past actions which have been of highly information to their influences of the control of the past action and past actions as a set a particular of the control of the co

2. Give your notes some attention

The control by writing your holes, and follows and "You, depositing to \$1,000 on a present hours to how entropy of larger. Assumed you will be group had to those conservant you to that must be possible, they all also larger you to prolow, must, which want to the analysis operation. An appeal does to entry the process that supposed a few controls are more allowed on what you make how proceeds and good does to entry the control assumed to be conserved.

3. Create revision resources

The content of the co

4. Read and watch around topics

This could be a decimantary data or TSD with, a posturation or account format or pursue. The format of proceedings of the format of the format of the country of the format of the format of the country of the format of the form

s. Talk to people ... QUIETLY

A year bord, confirmed an experience of an experience of the first particular over the property of the second of the first of the first

Also, remember you can always speak to Ms Cassell about work/studies if you do ever have any questions or would like some advice.



Slide 18

Supervised study facilities

The library – Sixth Form resource and study area
 1st Floor



Guidance and support

- Tutor time programme
- Academic mentoring with tutors
- Excellent progression guidance
- Transition Day

Opportunities for school leadership

Student Leadership Team

- Head/Deputy Boy and Girl
- 12 College Leaders
- Year group leaders e.g. assisting with settling in new students in Yr7

Student Leadership Team



fortismereSixth form learning environment

Many lessons taught in separate buildings

from main school

Sixth Form cafe

- Common room
- Private study areas





Enrichment activities in the Sixth Form

Gardening club

Debating society

Politics society

Pride Soc

Society of Science

Feminist Society

Economics society

Current affairs club

Medecins sans Frontieres (MSF)

Law society

UCAS and next steps

Around 200 applications per academic year

 14 of our students commenced courses at either Oxbridge or Medical/Vet/Dentistry School September 2016

UCAS and the next steps

- Higher Education Evening (Year 12 parents-Summer Term)
- UCAS Day (Year 12 students- Summer Term)
- Subject specialist tutors to write references
- Support for applications to Oxbridge, Medical School, Dentistry, Vet Science, Art Foundation
- Mock Interviews Links with 'Chrysalis Project', offer in-house interview training for other Sixth Forms

Progression: work and apprenticeships

Careers guidance from Ms Phillips

- Work experience placements are supported
- NotGoingToUni

What now?

- Talk to subject teachers
- Look at sixth form area of our website
- Check grades for entry criteria
- Analyse current performance honestly
- Attendance –maintain good standards
- Discuss choices with parents/carers
- Application deadline 27th January

Application forms are online from 11th November



fortismere What next?

When?	
November 11 th 2016	Online application form available on website
January 2017	Deadline for Applications 27 th January
February - April 2017	Guidance meetings take place
April 2017	Conditional Offers made to students
May 2017	Students accept offers by the end of this month
July 2017	Transition day 5 th July 2017 (students new to Fortismere) 7 th July 2017 (current Fortismere students only)
August 2017	GCSE results and enrolment day

Further information

Any questions? Please email

sixthform@fortismere.org.uk